Experimental Portraiture

A Level Photography












CEURCE (speaker page) Ause by 200 ALSO AUSE A

100













































Quentin Arnaud


Mario Testino







































Task...Task...Task...Task...Task...

Task 1:

Developing from your previous images you must look at a minimum of 2 artists that explore the idea of experimental portraiture and produce research and shoots to reflect that.

Things to remember....

You must ensure that your choice of research backs up your idea and that it leads on from you previous idea.... Remember that it is all about development.